ETAASHEIKH PAASAYED

Table of Contents.

- 01. About City Edge Developments
- 02. Introducing Etapa
- 03. Location map
- 04. Masterplan
- 05. Amenities
- 06. Community Center
- 07. Floor plans
- 08. Finishing specs

_

About

City Edge Developments


Exceptional Living


City Edge Developments is an Egyptian developer of suburban residential communities and top-quality mixed-use projects.

A partnership between the New Urban Communities Authority and the Housing and Development Bank, we are set to bring forward superior quality products and best-in-class solutions that do not only cater to the modern lifestyle, but also add value to the Egyptian market.

Through introducing progressive design concepts, and being industry trend-setters, we infuse the real estate market with lucrative, luxurious and exceptional living experiences.

City Edge Developments launched in 2017 with the objective of becoming the national brand for premium real estate developments in Egypt.






Urban Nature

Introducing Etapa

A concept driven from the belief that nature and cities can co-exist, Etapa is bringing a new residential theory with an authentic vision to the real estate scene in Shekih Zayed City. A new living concept that responds to those submerged in the daily modern life and their innate craving to immerse themselves into the physical beauty and the inherent unity of the natural world.


Etapa takes a leap of imagination to bring nature and city in one frame through innovative urban planning, unique architectural styles, smart design choices, and the genuine community it aspires to bring. Inspired by its name "Etapa" – Spanish word to "Stages" reflected in its land elevation, our residential project is laid out on 77 Feddans of land on a 22-meter platform higher than its surroundings allowing residents to rise above it all.

Etapa dedicates 84% of its building area to layers of greenery, parks, gardens, and other unique open spaces. With only 493 residential units on display, Etapa achieves an exclusive low density gated community with an array of amenities that adequately cater for its residents.



Disclaimer. 1. These renders are for illustrative purposes only; Minor changes are applicable as per actual Master planning design, constructed units and to the CADs. Please refer to the inventory list, CADs and actual constructed units for areas and areas details. Rendered areas details are based on averages and may vary per unit. 4. Diagrams are not to scale. 5. Room dimensions are consistent with structural elements and do not include wall finishes or additional construction. 6. Exact specifications and details vary between each unit. For exact technical details, please refer to the contract. 7. Reserving the right to make minor alterations to the drawings of 5% added or deducted from areas & Values.







Being one of the last land plots existing in the center of Sheikh Zayed City, surrounded by a variety of gated communities and only a few minutes away from all the necessary amenities our residents will need – Etapa strategically places its community close enough to everything it needs such as hypermarkets, retail districts and top-end entertainment destinations in the area; yet far enough from the unstoppable blaring city life.

It also ensures that our residents have access to all the goods and services they require at the time it is needed as Etapa is within proximal reach to the Cairo-Alex Desert Road, the 26th of July Corridor, and the Ring Road.

Etapa's location promises to provide a livable operating community from day one.



Masterplan



Disclaimer. 1.These renders are for illustrative purposes only; Minor changes are applicable as per actual Master planning design, constructed units for areas and areas details. Rendered areas details are based on averages and may vary per unit. 4.Diagrams are not to scale. 5.Room dimensions are consistent with structural elements and do not include wall finishes or additional construction. 6.Exact specifications and details vary between each unit. For exact technical details, please refer to the contract. 7.Reserving the right to make minor alterations to the drawings of 5% added or deducted from areas& values.



Amenities



Smart Compound.

Being a smart compound, the technology operating Etapa is equipped with the most recent features and security methods.

Starting from the street lighting, irrigation systems, security gates and surveillance cameras keeping you and your families safe and secure at all times.



Bike & Jogging Lanes.

Adding our bike and jogging lanes will make running and cycling part of your daily routine and bring you closer to a sustainable, and greener life.



Security System.

Because security and safety comes first and foremost, we have got the community covered from every angle and at every time throughout the day.

Trained security personnel, surveillance cameras, and gated entrances help keep you and your family in a safe and comforting enclosure.



Sports Facilities.

To stay fit in today's busy life, swimming pools, multi-use courts, jogging tracks, and acres of greenery will come in handy.



High Standard Facility Management.


The facility management at Etapa ranges from looking after the landscapes, lifts, and parks to fixing the fence at your backyard, making sure you have a hassle free life.



Community Center















Embracing our concept of **urban nature**, the typical idea of a community center has been replaced by a 5 acres park area, because nothing can be compared to the fun, adventure, and joy the outdoor life brings.

From fitness pits and soccer fields, to barbeque set-ups and kids' playgrounds, the entire family is offered a one-of-a-kind tranquil ambiance fit for pure relaxation. Our park area provides spaces that are safe, functional and attractive for all sorts of activities.

07

Floor plans

From House to Home

Whatever the type of unit you are looking for, from an apartment to a standalone villa, Etapa will always have an option to suit your exact need.

Every unit is planned and designed to give you the exact space and flexibility you aspire to have. It does not stop there, no matter which unit you choose; you will always be surrounded by greenery and breathtaking landscapes.

Grand Villa
Villa
Twin Villa
Townhouse
Mansio
Duplex





GRAND VILLA

Grand Villa | 411 m²



Ground Floor Plan

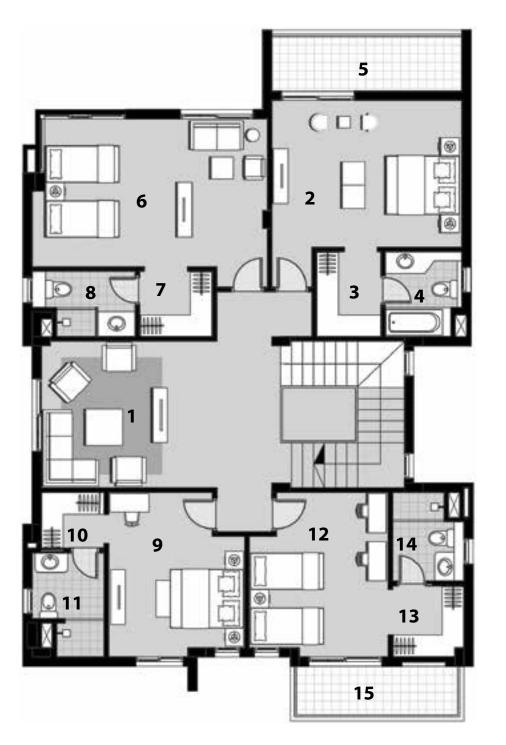
nd Floor Plan Gra

Area: 189m²

1.	Entrance	2.30 × 2.15 m
2.	Reception	11.46 × 8.13 m
3.	Kitchen	$3.02 \times 5.13 \mathrm{m}$
4.	Bathroom	$3.12 \times 1.71 \text{ m}$
5.	Guest Bedroom	4.25 × 4.00 m
6.	Guest Bedroom Bathroom	2.95 × 1.76 m
7.	Pool Vestiere	1.10 × 1.80 m
8.	Maid's Bedroom	2.06 × 2.00 m
9.	Maid's Bedroom Bathroom	2.06 × 1.00 m
10.	Driver's Room	2.07 × 2.00 m
11.	Driver's Room Bathroom	2.07 × 1.00 m

12. Garage 32 m²

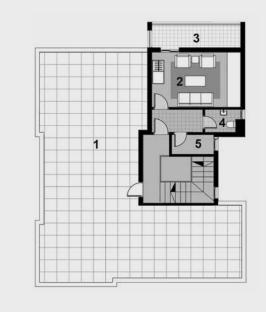
Grand Villa | 411 m²



First Floor Plan

Area: 190m²

1.	Living Room	4.80 × 4.01 m
2.	Master Bedroom	5.19 × 5.10 m
3.	Master Bedroom Dressing	1.76 × 2.32 m
4.	Master Bedroom Bathroom	2.09 × 2.32 m
5.	Master Bedroom Terrace	5.19 × 1.50 m
6.	Bedroom 1	6.43 × 4.04 m
7.	Bedroom 1 Dressing	1.98 × 1.79 m
8.	Bedroom 1 Bathroom	2.82 × 1.79 m
9.	Bedroom 2	$3.72 \times 4.30 \text{m}$
10.	Bedroom 2 Dressing	1.72 × 1.53m
11.	Bedroom 2 Bathroom	1.97 × 1.80 m
12.	Bedroom 3	3.80 × 4.25 m
13.	Bedroom 3 Dressing	1.95 × 1.95 m
14.	Bedroom 3 Bathroom	1.95 × 2.43 m
15.	Bedroom 3 Terrace	4.41 × 1.32 m



Penthouse Plan

Area: 174 m²

L.	Roof Terrace	11.80 × 13.74 n
2.	Living Room	5.20 × 3.22 m
3.	Living Room Terrace	5.20 × 1.33 m
1.	Bathroom	$1.35 \times 1.80 \text{m}$
5.	Storage	1.16 × 2.50 m





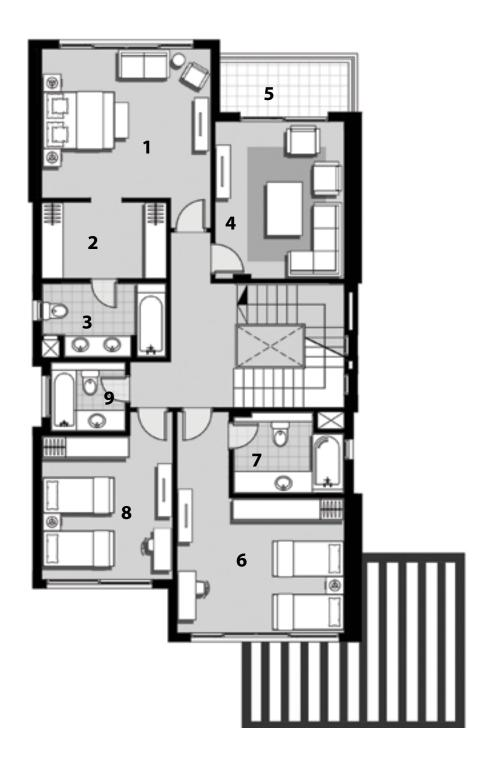
VILLA



Area: 140m²

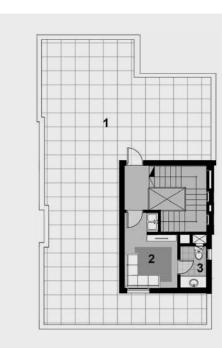
1.	Entrance	1.83 × 2.00 m
2.	Reception	8.50 × 7.68 m
3.	Kitchen	3.65 × 4.63 m
4.	Bathroom	3.12 × 1.50 m
5.	Maid's Bedroom	2.00 × 2.10 m
6.	Maid's Bedroom Bathroom	2.10 × 1.00 m
7.	Driver's Room	2.00 × 2.00 m
8.	Driver's Room Bathroom	2.00 × 1.20 m

9. Garage 32 m²



Area: 146m²

1.	Master Bedroom	4.75 × 4.20 m
2.	Master Bedroom Dressing	3.50 × 2.15 m
3.	Master Bedroom Bathroom	3.50 × 2.10 m
4.	Living Room	3.63 × 4.43 m
5.	Living Room Terrace	3.62 × 1.41 m
6.	Bedroom 1	4.70 × 3.80 m
7.	Bedroom 1 Bathroom	$3.12 \times 2.30 \mathrm{m}$
8.	Bedroom 2	3.62 × 4.05 m
9.	Bathroom	2.11 × 1.96 m



Penthouse Plan

Area: 132 m²

 1. Roof Terrace
 8.87 × 14.94 m

 2. Living Room
 2.78 × 4.30 m

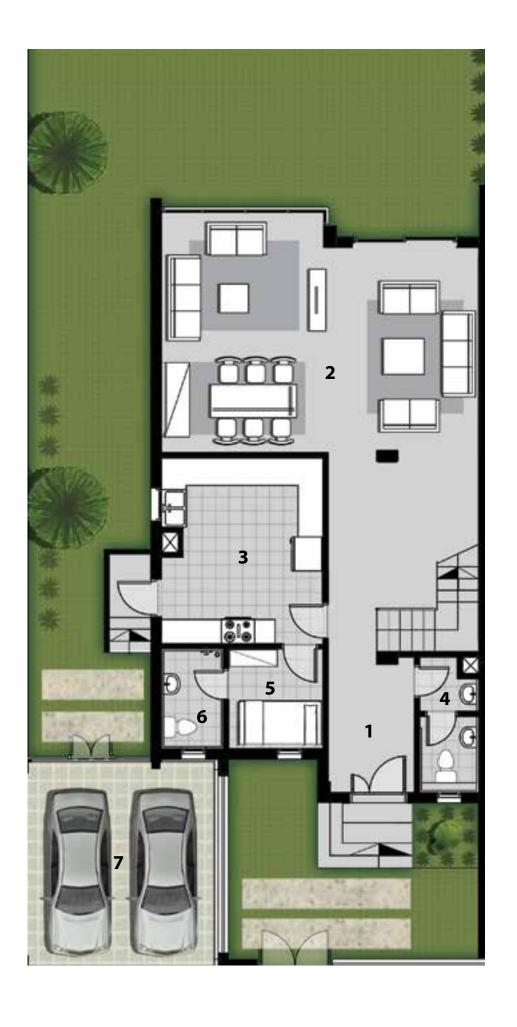
 3. Bathroom
 1.40 × 2.22 m





TWIN VILLA

Twin Villa | 269 m²

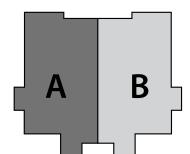


Ground Floor Plan

Area: 123m²

1.	Entrance	2.08 × 3.08 m
2.	Reception	$7.62 \times 5.79 \text{m}$
3.	Kitchen	3.90 × 4.47 m
4.	Bathroom	1.42 × 1.83 m
5.	Maid's Room	2.27 × 2.40 m
6	Maid's Bedroom Bathroom	150 x 240 m

7. Garage 24 m²



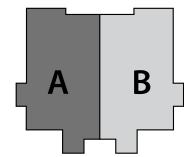
Twin Villa | 269 m²

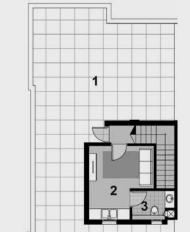


First Floor Plan

Area: 122m²

1.	Master Bedroom	$3.90 \times 4.30 \text{m}$
2.	Master Bedroom Dressing	2.55 × 1.88 m
3.	Master Bedroom Bathroom	2.55 × 2.09 m
4.	Living Room	3.60 × 4.00 m
5.	Living Room Terrace	$3.55 \times 1.20 \text{ m}$
6.	Bedroom 1	$3.75 \times 4.00 \text{ m}$
7.	Bedroom 2	$3.75 \times 4.11 \text{ m}$
8.	Bathroom	2.54 × 2.40 m





Penthouse Plan

Area: 124m²

1.	Roof Terrace	7.74 × 15.33 m
2.	Living Room	3.56 × 4.05 m
3.	Bathroom	2.32 × 1.58 m





TOWNHOUSE

Townhouse | 320 m²

Unit A-D I Corner



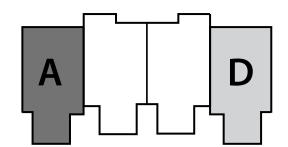
Ground Floor Plan

10W11110u3e | 02

Area: 94m²

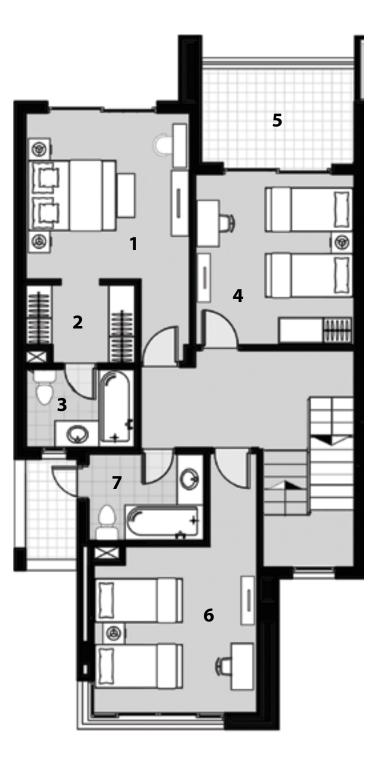
1.	Entrance	$1.53 \times 2.05 \mathrm{n}$
2.	Reception	7.50 × 5.30 n
3.	Kitchen	3.75 × 3.40 n
4.	Bathroom	1.98 × 1.25 n
5.	Maid's Bedroom	2.20 × 2.01 n
6.	Maid's Bedroom Bathroom	2.20 × 1.25 n

7. Garage 16 m²



Townhouse | 320 m²

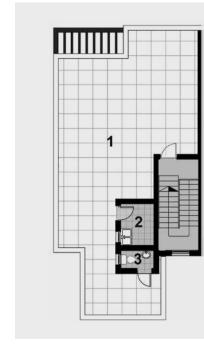
Unit A-D I Corner



First Floor Plan

Area: 103m²

1.	Master Bedroom	$3.75 \times 3.80 \mathrm{m}$
2.	Master Bedroom Dressing	2.50 × 1.80 m
3.	Master Bedroom Bathroom	2.50 × 1.80 m
4.	Bedroom 1	$3.63 \times 3.90 \text{m}$
5.	Bedroom 1 Terrace	
	Unit A	$3.63 \times 2.15 \mathrm{m}$
	• Unit D	3.63 × 1.15 m
6.	Bedroom 2	$3.73 \times 3.82 \text{m}$
7.	Bathroom	2.65 × 2.00 m



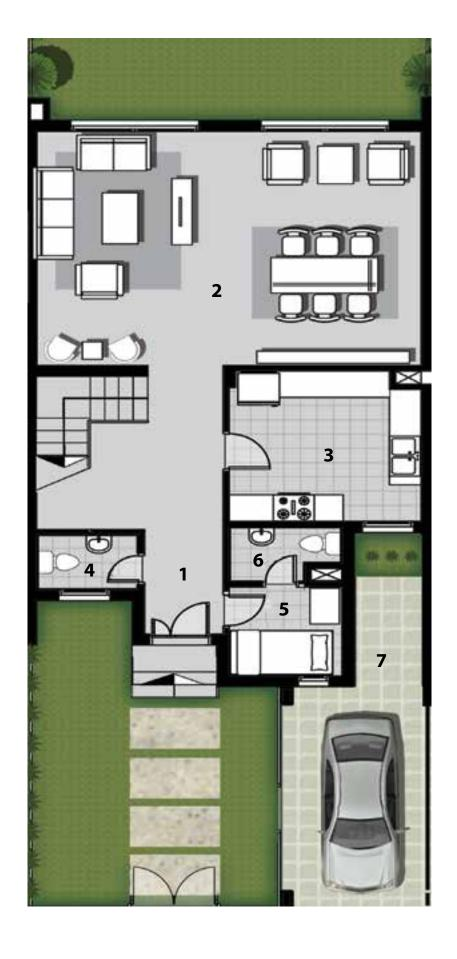
Penthouse Plan

Area: 107m²

1.	Roof Terrace	7.62 × 15.56 m
2.	Room	1.80 × 2.25 m
3.	Bathroom	1.80 × 1.00 m

Townhouse | 313 m²

Unit B-C | Middle

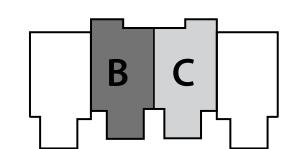


Ground Floor Plan

Area: 91m²

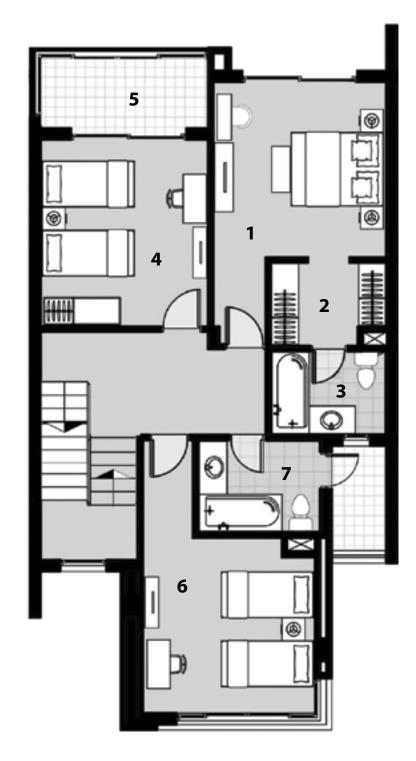
1.	Entrance	$1.53 \times 2.05 \mathrm{m}$
2.	Reception	7.50 × 5.30 m
3.	Kitchen	$3.75 \times 3.40 \text{m}$
4.	Bathroom	1.98 × 1.25 m
5.	Maid's Bedroom	2.20 × 2.01 m
6.	Maid's Bedroom Bathroom	2.20 × 1.25 m

7. Garage 15 m²



Townhouse | 313 m²

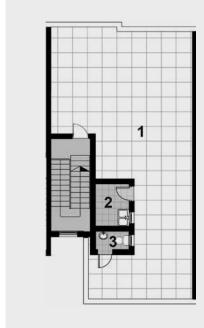
Unit B-C | Middle



First Floor Plan

Area: 100m²

1.80 m
1.80 m
3.90 m
2.15 m
1.15 m
3.82 m
2.00 m



Penthouse Plan

Area: 107m²

Roof Terrace 7.62 × 15.56 m
 Room 1.80 × 2.25 m
 Bathroom 1.80 × 1.00 m







MANSIO

Mansio

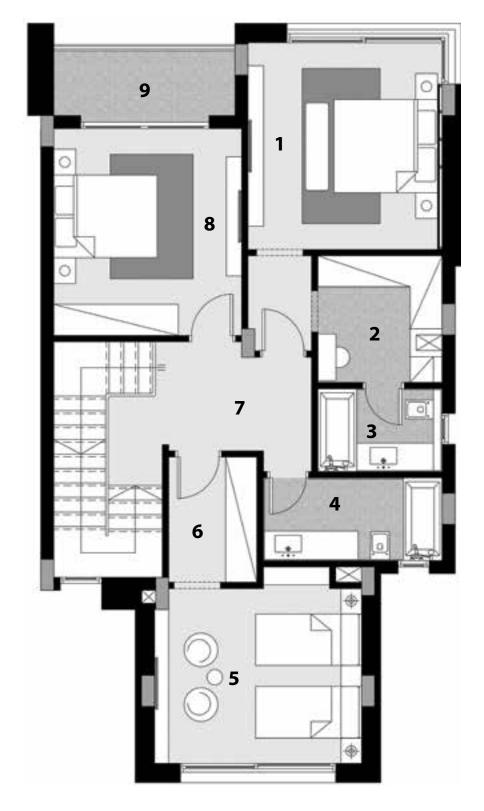
Ground Floor Plan

Mansio

First Floor Plan

Area: 110 m²

1.	Reception	7.50 × 5.20 m
2.	Kitchen	$3.75 \times 3.41 \text{ m}$
3.	Lobby	$1.40 \times 3.50 \text{m}$
4.	Bathroom	$2.10 \times 1.33 \mathrm{m}$
5.	Maid's Room	$2.19 \times 2.03 \mathrm{m}$
6.	Maid's Room Bathroom	1.25 × 1.92 m

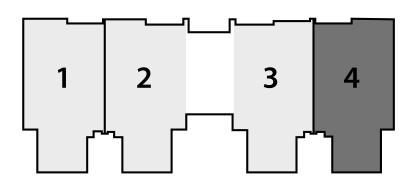


Area: 120m²

1.	Master Bedroom	$3.70 \times 4.00 \mathrm{m}$
2.	Master Bedroom Dressing	2.40 × 2.45 m
3.	Master Bedroom Bathroom	1.60 × 2.40 m
4.	Bathroom	1.60 × 3.45 m
5.	Bedroom 1	3.38 × 4.00 m
6.	Bedroom 1 Dressing	1.70 × 2.42 m
7.	Lobby	1.80 × 2.76 m
8.	Bedroom 2	3.63 × 4.00 m
9.	Bedroom 2 Terrace	3.50 × 1.45 m



*Ground floor + First floor

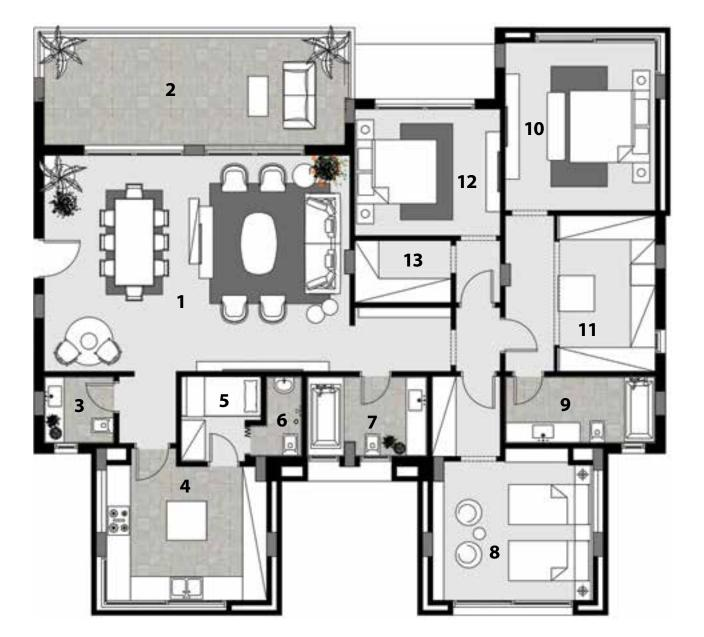


SECOND FLOOR APARTMENT

Total Area: 230 m² Second Floor Apartment

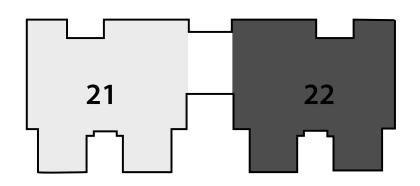
Mansio

Second Floor Apartment



Area: 230m²

1.	Reception	7.63 × 5.43 m
2.	Terrace	7.50 × 2.65 m
3.	Bathroom	1.68 × 1.75 m
4.	Kitchen	4.00 × 3.34 m
5.	Maid's Bedroom	2.11 × 2.00 m
6.	Maid's Bedroom Bathroom	0.90 × 2.00 m
7.	Bathroom	2.00 × 3.00 m
8.	Bedroom 1	4.00 × 3.80 m
9.	Master Bedroom Bathroom	1.68 × 3.75 m
10.	Master Bedroom	4.20 × 3.70 m
11.	Master Bedroom Dressing	3.90 × 2.43 m
12.	Bedroom 2	3.11 × 3.58 m
13.	Bedroom 2 Dressing	1.58 × 2.41 m



Disclaimer. 1. These renders are for illustrative purposes only; Minor changes are applicable as per actual Master planning design, constructed units and to the CADs. 2. Floor plans layout and furniture plans are for indicative purposes. 3. Please refer to the inventory list, CADs and actual constructed units for areas and areas details. Rendered areas details are based on averages and may vary per unit. 4. Diagrams are not to scale. 5. Room dimensions are consistent with structural elements and do not include wall finishes or additional construction. 6. Exact specifications and details vary between each unit. For exact technical details, please refer to the contract. 7. Reserving the right to make minor alterations to the drawings of 5% added or deducted from areas&values.





DUPLEX

Duplex 1-4



Ground Floor Plan

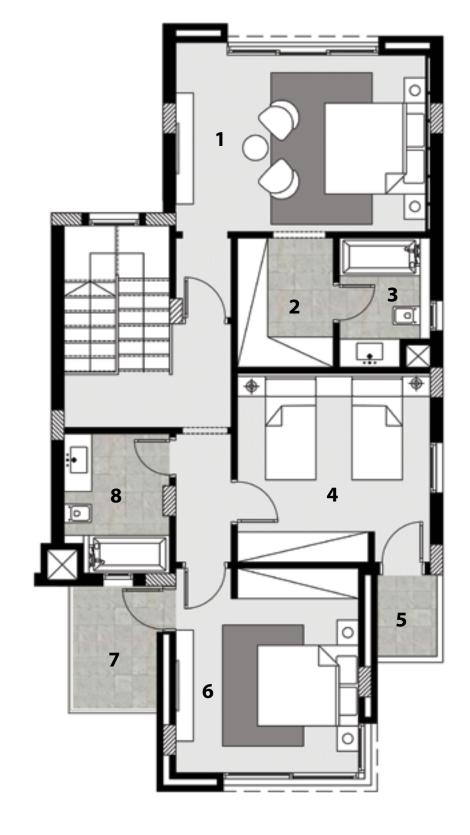
Area: 107m²

1.	Reception	5.04 × 7.02 m
2.	Kitchen	3.32 × 3.52 m
3.	Maid's Room	2.20 × 2.07 m
4.	Maid's Room Bathroom	1.30 × 2.07 m
5.	Bathroom	2.09 × 2.51 m

Total Area: 220 m²

*Ground floor + First floor

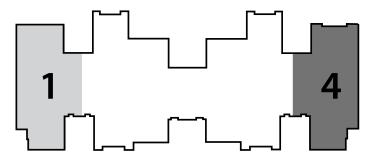
Duplex 1-4



First Floor Plan

Area: 113m²

1.	Master Bedroom	5.04 × 3.30 m
2.	Master Bedroom Dressing	1.90 × 2.56 m
3.	Master Bedroom Bathroom	1.80 × 2.56 m
4.	Bedroom 1	3.82 × 3.74 m
5.	Bedroom 1 Terrace	1.18 × 1.60 m
6.	Bedroom 2	3.62 × 4.05 m
7.	Bedroom 2 Terrace	2.50 × 1.75 m
8.	Bathroom	2.09 × 2.76 m



Duplex 2-3



Ground Floor Apartment

Duplex 11-12

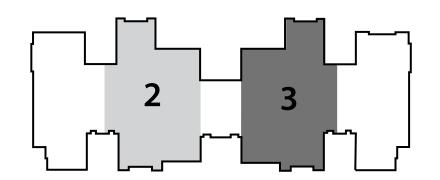
Area: 153m²

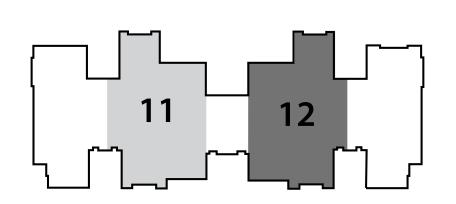
1.	Reception	4.68 × 7.02 m
2.	Terrace	4.68 × 1.50 m
3.	Bathroom	1.30 × 1.68 m
4.	Kitchen	2.59 × 3.00 m
5.	Bedroom 1	3.54 × 3.80 m
6.	Bathroom	1.60 × 3.15 m
7.	Bedroom 2	$3.65 \times 3.87 \text{ m}$
8.	Bedroom 2 Terrace	1.24 × 0.90 m
9.	Master Bedroom	$3.60 \times 3.64 \text{m}$
10.	Master Bedroom Bathroom	2.38 × 1.65 m

First Floor Apartment

Area: 157m²

1	. Reception	4.68 × 7.02 m
2	. Terrace	4.55 × 1.25 m
3	. Bathroom	1.30 × 1.68 m
4	. Kitchen	2.59 × 3.00 m
5	. Bedroom 1	3.54 × 3.80 m
6	. Bedroom 1 Terrace	2.50 × 1.75 m
7	. Bathroom	1.60 × 3.15 m
8	. Bedroom 2	3.65 × 3.87 m
9	. Bedroom 2 Terrace	1.24 × 0.90 m
1	O. Master Bedroom	3.60 × 3.64 m
1	1. Master Bedroom Bathroom	2.38 × 1.65 m





SECOND FLOOR APARTMENT

Total Area: 253 m²

Second Floor Apartment

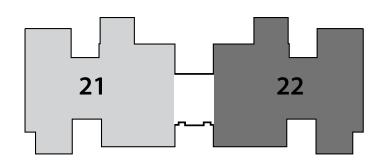
Duplex 21-22

Second Floor Apartment 21-22



Area: 253m²

1.	Reception	8.54 × 5.77 m
2.	Terrace 1	8.40 × 5.50 m
3.	Bathroom	1.50 × 1.59 m
4.	Kitchen	$3.40 \times 3.49 \mathrm{m}$
5.	Laundry	$0.95 \times 1.60 \mathrm{m}$
6.	Maid's Bedroom	1.50 × 2.08 m
7.	Maid's Bedroom Bathroom	1.20 × 1.64 m
8.	Bathroom	1.70 × 3.45 m
9.	Bedroom 1	$3.62 \times 3.83 \mathrm{m}$
10	. Bedroom 2	$3.82 \times 3.74 \mathrm{m}$
11	. Bedroom 2 Terrace	1.60 × 1.18 m
12	. Master Bedroom	$5.04 \times 3.60 \text{m}$
13	. Master Bedroom Dressing	1.90 × 2.46 m
14	. Master Bedroom Bathroom	1.80 × 2.46 m
15	. Living Room	3.58 × 3.89 m



Disclaimer. 1. These renders are for illustrative purposes only; Minor changes are applicable as per actual Master planning design, constructed units and to the CADs. 2. Floor plans layout and furniture plans are for indicative purposes. 3. Please refer to the inventory list, CADs and actual constructed units for areas and areas details. Rendered areas details are based on averages and may vary per unit. 4. Diagrams are not to scale. 5. Room dimensions are consistent with structural elements and do not include wall finishes or additional construction. 6. Exact specifications and details vary between each unit. For exact technical details, please refer to the contract. 7. Reserving the right to make minor alterations to the drawings of 5% added or deducted from areas& values.

Finishing specs





Disclaimer. 1. These renders are for illustrative purposes only; Minor changes are applicable as per actual Master planning design, constructed units and to the CADs. 2. Floor plans layout and furniture plans are for indicative purposes. 3. Please refer to the inventory list, CADs and actual constructed units for areas and areas details. Rendered areas details are based on averages and may vary per unit. 4. Diagrams are not to scale. 5. Room dimensions are consistent with structural elements and do not include wall finishes or additional construction. 6. Exact specifications and details vary between each unit. For exact technical details, please refer to the contract. 7. Reserving the right to make minor alterations to the drawings of 5% added or deducted from areas&values.

At Etapa, we will spare you all the time & energy that will be invested during finishing your home. We make sure that your home is finished with the highest quality & a variety of specs.

WALLS

FLOORING





ltem	Paint
Area of Use	Entrance Reception Bedrooms
	Terrace

Item Marble

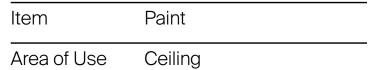
Area of Use Entrance
Reception

Item Marble

Area of Use Entrance

Reception







Item	HDF
Area of Use	Bedroom



Item	Ceramic Tiles
Area of Use	Bathrooms Terrace

Disclaimer. 1. These renders are for illustrative purposes only; Minor changes are applicable as per actual Master planning design, constructed units and to the CADs. Please refer to the site and to the CADs. 2. Floor plans layout and furniture plans are for indicative purposes. 3. Please refer to the inventory list, CADs and actual constructed units for areas and areas details. Rendered areas details are based on averages and may vary per unit. 4. Diagrams are not to scale. 5. Room dimensions are consistent with structural elements and do not include wall finishes or additional construction. 6. Exact specifications and details vary between each unit. For exact technical details, please refer to the contract. 7. Reserving the right to make minor alterations to the drawings of 5% added or deducted from areas& values.

CONTACT

Hotline:

+202 16044

Email:

Info@ced-eg.com

Instagram:

@cityedgedevelopments

Facebook:

City Edge Developments

Website

cityedgedevelopments.com

Sales Offices:

- El Sheikh Zayed Arkan Plaza, Building 4, 6th Floor.
- New Cairo Intersection South 90th St. with Mohamed Naguib axis.
- New Alamein 107 Alex Matrouh Road.
- Mansoura 24, Gomhoreya Street.

